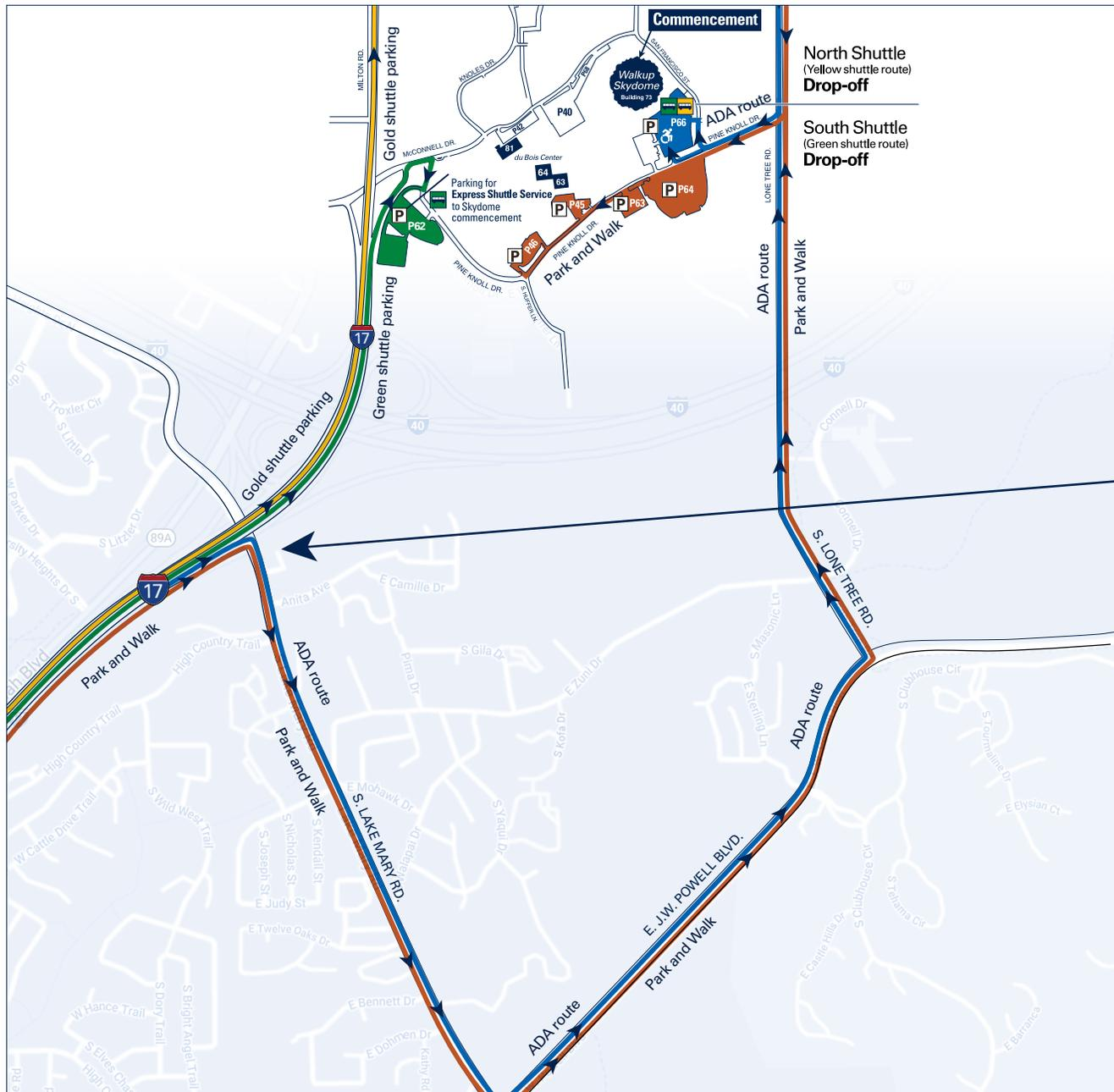


Incoming traffic pattern – Northbound



I-17 Northbound from Phoenix

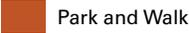
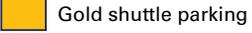
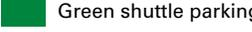
To access parking for people with disabilities or Park and Walk lots

Take **exit 339** to Lake Mary Rd., then turn right on Lake Mary Rd., then left on E. John Wesley Powell, then left on Lone Tree, then left on Pine Knoll Dr. (in blue or orange).

To park and catch a shuttle to the Skydome

Take **exit 341** to McConnell Dr., then turn right (in green) or continue on Milton Rd. (in yellow) to University Dr. and turn right.

KEY

 Shuttle parking pick-up	 Park and Walk
 Parking	 Gold shuttle parking
 ADA	 Green shuttle parking
	 ADA route

Traffic Pattern Long Alternate Descriptions

East and Westbound Traffic Patterns

A campus map of main routes and parking for successful arrival to commencement. Commencement will be located in the Walkup Skydome, building 73 located on San Francisco Street. Parking information can be found at building 91 located at the corner of Beaver Street and Dupont Avenue. For the blue ADA route, enter from Route 66, which starts on north campus from Milton Road to Butler Avenue and going south on Lone Tree Road to Pine Knoll Dr into parking lot P66. Parking for Express Shuttle Service (Gold Shuttle Parking) to Skydome Commencement is located in parking garage P96B on San Francisco Street. Uber and Lyft drop-off and pick-up will be at parking garage P 96 B, which is also the Gold shuttle parking area. For the south campus green shuttle (Express Shuttle Service) to Skydome Commencement located in P62, enter from I-17 and I-40 to McConnell Drive then to Pine Knoll Drive.

[Return to East and Westbound location page.](#)

Northbound Traffic Patterns

Campus map reflecting various routes to parking locations for commencement. For guests driving themselves, Gold shuttles can be accessed by turning south on San Francisco Street from Butler Avenue (for I-40 travelers) or by coming north on Milton Road and turning right on University Drive (for I-17 travelers). Green shuttle parking is easy to access from the I-17 and I-40 by exiting to McConnell Drive via the I-17, making an immediate right turn on Pine Knoll, and pulling into lot P 62. The Blue ADA route enters from Butler Avenue (for I-40 travelers), turns south on Lone Tree Road, turns west on Pine Knoll Drive, and ends at P 66 next to the Walkup Skydome. I-17 Northbound travelers take the Lake Mary Road exit, turn left on John Wesley Powell Boulevard, left on Lone Tree, and left on Pine Knoll to reach the P 66 lot. The orange Park and Walk route is also accessed via the same Butler and Lake Mary road routes, as lots P 64, P 64, P 45, and P 46 are all located on Pine Knoll Drive.

[Return to Northbound location page.](#)